

# **UBS Swiss Real Estate Bubble Index**

## Swiss real estate market

Authors: Matthias Holzhey, Economist, UBS Switzerland AG; Maciej Skoczek, CFA, CAIA, Economist, UBS Switzerland AG; Claudio Saputelli, Economist, UBS Switzerland AG; Katharina Hofer, Economist, UBS Switzerland AG

- New: The UBS Swiss Real Estate Bubble Index model has been revised. Index values are no longer directly comparable with previous editions of this study.
- The UBS Swiss Real Estate Bubble Index declined in the first quarter of 2024 and currently points to a moderate bubble risk in residential property. There are signs of a further slowdown in the price development of owner-occupied homes.
- An analysis of regional price developments shows an increase in imbalances in the major centers and the tourist region of Graubünden.

The UBS Swiss Real Estate Bubble Index continued its decline in the first quarter of 2024 and now stands at 0.95 index points. The risk of a real estate bubble has thus fallen from "elevated" to "moderate." This means the benchmark is significantly lower than during the real estate bubble in the early 1990s.

#### Market developments in the first quarter of 2024

Home prices rose by 0.7% in the first quarter of 2024 compared to 4Q23, similar to the previous quarters. Compared to 2023, this resulted in an overall price increase of 3.2%, which was significantly more than the increase in consumer prices of 1.1%.

The momentum in rents was much stronger. Asking rents rose by 1.5% in the first quarter of 2024, and are now 6% higher than a year ago. Existing rents also saw an above-average increase of 2.7% compared to the previous year.

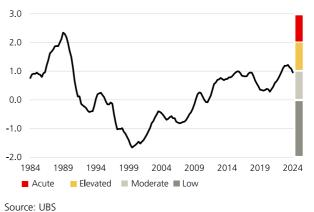
Outlook: There are signs of a further slowdown in the annual growth rate of owner-occupied home prices to 1–1.5% by the end of the year. Subdued economic growth, continued higher financing costs, and the high absolute price level are putting pressure on demand. This should further reduce bubble risk.



Source: iStock

#### **UBS Swiss Real Estate Bubble Index**

1st quarter 2024, in standard deviations. Depending on the current index value, the real estate bubble risk is divided into the following four categories: low (below 0), moderate (between 0 and 1), elevated (between 1 and 2), and acute (above 2).



This report has been prepared by UBS Switzerland AG. Please see important disclaimers and disclosures at the end of the document.

# Real estate bubble risk from four perspectives

The existing imbalances and risks in the housing market are considered from four angles.

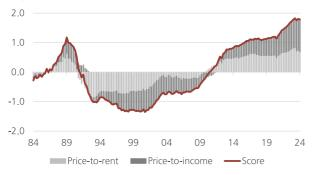
#### **Foundation**

Score: 1.86 (previous quarter: 1.88); risk: elevated Indicators: price-to-rent and price-to-income ratios
The deviation of home prices from household incomes on the one hand and rents on the other is an indicator of a possible fall in prices and a sign of stress. These two variables are combined under the umbrella term "foundation."

Development: Rents rose almost twice as much as home prices in 2023 compared to the previous year, causing the ratio of purchase prices to rents to decline, taking pressure off the market. However, the ratio of purchase prices to incomes has risen. The reason for this is likely a slight decline in income per household because of economic growth.

#### Foundation

1st quarter 2024, in standard deviations



Source: UBS

#### **Dynamics**

Score: 0.25 (previous quarter: 0.31); risk: moderate Indicator: Real rate of price change over three and 10 years. The emergence of a price bubble is accompanied by an unusually high increase in real prices of owner-occupied homes. This is a technical view without taking into account the cause of the price change.

Development: The momentum of price increases on the owner-occupied housing market has slowed down. On a three-year average, real prices rose by 2% annualized, only slightly more than the long-term average of 1.5%. On a 10-year average, the growth rate is also a moderate 2% percent.

## Dynamics

1st quarter 2024, in standard deviations



Source: UBS

#### Cost

Score: 0.52 (previous quarter: 0.66); Risk: moderate Indicator: Cost comparison of purchase and rent

The user cost (capital costs, amortization, maintenance) when purchasing a home and the rental cost of a comparable apartment should be roughly balanced in the long term. The risk of correction is elevated if the user cost of owner-occupied homes is above average compared to rental apartments.

Development: Amid stable mortgage rates in the previous quarter, rising rents reduced the premium for residential property use compared to a rental apartment. The market average is still just under 9%, which is well below the peak of mid-2023, when the premium was 17%.

### Cost

1st guarter 2024, in standard deviations



Source: UBS

#### **Environment**

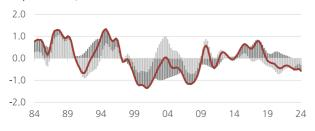
Score: -0.52 (previous quarter -0.36); risk: low Indicators: mortgage volume-to-income and residential construction

Real estate bubbles are usually accompanied by a leverage boom among households. At the same time, construction activity is often elevated, which further exacerbates the economic crisis after the end of the boom.

Development: The volume growth of private households' outstanding mortgages slowed further and, at 1.6% year-over-year, is at the lowest level since the end of the 1990s. The net addition of newbuilds has fallen further amid declining building permits.

#### Environment

1st quarter 2024, in standard deviations



Residential construction Mortgage volume-to-income —Score

Source: UBS

#### **Risk contributions**

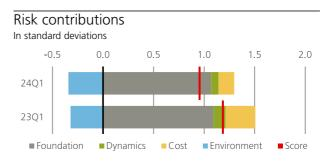
The recent decline in the *UBS Swiss Real Estate Bubble Index* was broadly supported. Bubble risk was declining or stable from all four perspectives compared to the previous year.

#### Development of the last two years

Index and score of the perspectives, in standard deviations

	Index	Foundation	Dynamics	Cost	Environment
2022 Q2	0.97	1.66	0.59	-0.01	-0.17
2022 Q3	1.10	1.74	0.60	0.42	-0.26
2022 Q4	1.19	1.79	0.57	0.74	-0.33
2023 Q1	1.19	1.85	0.39	0.96	-0.43
2023 Q2	1.22	1.90	0.37	1.00	-0.40
2023 Q3	1.13	1.83	0.36	0.86	-0.38
2023 Q4	1.09	1.88	0.31	0.66	-0.36
2024 Q1	0.95	1.86	0.25	0.52	-0.52
Source: UBS					

However, the analysis shows that bubble risk remains high from the perspective of fundamental factors rents and income. However, the risk of overheating has decreased as a result of weaker price momentum. Falling interest rates and the only moderate level of relative usage costs speak against a price correction. Overall low and further declining borrowing and new construction also clearly speak against a price bubble.



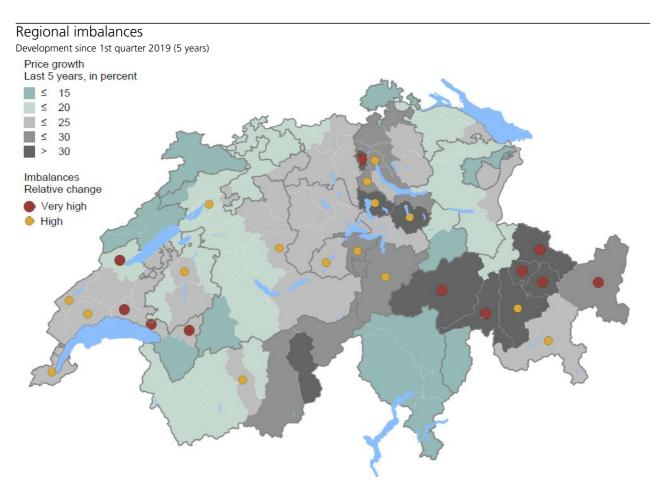
Source: UBS

# Regional analysis

*Indicator:* The map shows price developments over the last five years for all 106 Swiss economic regions, as well as an indication of regional risk based on the development of the price-to-income and price-to-rent ratios.

#### Observations

- A sharp increase in imbalances is evident as a result of the second-home boom in the tourism region of Graubünden.
- The price-to-income ratio has deteriorated markedly since the beginning of 2019, primarily in the cities of Zurich, Lausanne, and Geneva. In the regions around Lake Geneva, this also applies to the price-to-rent ratio.
- Apart from the Limmat Valley region, there was no very high increase in imbalances in the primary home markets in German-speaking Switzerland. This is because the ratio of purchase prices to rents has risen at a below-average rate practically across the board.
   Zug is the exception here, but also has the strongest price growth rate.



Source: UBS. Imbalances: Very high: change in the price-to-income and price-to-rent ratios greater than in 90 percent of the regions. High: Change in the price-to-income and price-to-rent ratios greater than in 75% of the regions.

# Adjusted methodology

The concept of *UBS Swiss Real Estate Bubble Index* as a subindex-based model has been retained. However, the subindexes have been conceptually further developed and adapted to the improved data with the aim of being able to capture different risks on the owner-occupied housing market more precisely. The real estate bubble risk, i.e., the risk of a drastic price correction for owner-occupied homes, is now assessed from the following four perspectives.

#### **Foundation**

The sub-indicators price-to-income and price-to-rent are kept unchanged. These indicators reflect the fall in home prices in the event of very sharp interest rate increases or a deterioration in economic conditions.

#### **Dynamics**

The former sub-indicator price-to-consumer prices is now included in the model as a rate of change. High real rates of price increase are an almost necessary condition for a real estate bubble.

#### Cost

The model is expanded by relative user costs. The comparison of the usage costs between an owner-occupied home and a comparable rented apartment shows the current incentive to purchase residential property. This measure replaces the previous buy-to-let indicator.

#### **Environment**

The systemic indicators will be retained conceptually. However, the risk of oversupply on the housing market and a bloated construction industry is no longer mapped by the ratio of construction investment to gross domestic product, but by means of actual housing construction, estimated on the basis of the building permits. The second systemic indicator—the growth in mortgage debt of households to household income growth—remains unchanged.

#### Calculation

This means the index still includes a total of six subindexes. They are equally weighted and no longer calculated by means of a principal component analysis. In addition, the variables of the environment category are standardized on a rolling basis over a time window of 25 years to take into account structural changes in the economy.

## **Appendix**

UBS Chief Investment Office's ("CIO") investment views are prepared and published by the Global Wealth Management business of UBS Switzerland AG (regulated by FINMA in Switzerland) or its affiliates ("UBS"), part of UBS Group AG ("UBS Group"). UBS Group includes Credit Suisse AG, its subsidiaries, branches and affiliates. Additional disclaimer relevant to Credit Suisse Wealth Management follows at the end of this section. The investment views have been prepared in accordance with legal requirements designed to promote the independence of investment research.

Generic investment research – Risk information:

This publication is for your information only and is not intended as an offer, or a solicitation of an offer, to buy or sell any investment or other specific product. The analysis contained herein does not constitute a personal recommendation or take into account the particular investment objectives, investment strategies, financial situation and needs of any specific recipient. It is based on numerous assumptions. Different assumptions could result in materially different results. Certain services and products are subject to legal restrictions and cannot be offered worldwide on an unrestricted basis and/or may not be eligible for sale to all investors. All information and opinions expressed in this document were obtained from sources believed to be reliable and in good faith, but no representation or warranty, express or implied, is made as to its accuracy or completeness (other than disclosures relating to UBS). All information and opinions as well as any forecasts, estimates and market prices indicated are current as of the date of this report, and are subject to change without notice. Opinions expressed herein may differ or be contrary to those expressed by other business areas or divisions of UBS as a result of using different assumptions and/or criteria.

In no circumstances may this document or any of the information (including any forecast, value, index or other calculated amount ("Values")) be used for any of the following purposes (i) valuation or accounting purposes; (ii) to determine the amounts due or payable, the price or the value of any financial instrument or financial contract; or (iii) to measure the performance of any financial instrument including, without limitation, for the purpose of tracking the return or performance of any Value or of defining the asset allocation of portfolio or of computing performance fees. By receiving this document and the information you will be deemed to represent and warrant to UBS that you will not use this document or otherwise rely on any of the information for any of the above purposes. UBS and any of its directors or employees may be entitled at any time to hold long or short positions in investment instruments referred to herein, carry out transactions involving relevant investment instruments in the capacity of principal or agent, or provide any other services or have officers, who serve as directors, either to/for the issuer, the investment instrument itself or to/for any company commercially or financially affiliated to such issuers. At any time, investment decisions (including whether to buy, sell or hold securities) made by UBS and its employees may differ from or be contrary to the opinions expressed in UBS research publications. Some investments may not be readily realizable since the market in the securities is illiquid and therefore valuing the investment and identifying the risk to which you are exposed may be difficult to quantify. UBS relies on information barriers to control the flow of information contained in one or more areas within UBS, into other areas, units, divisions or affiliates of UBS. Futures and options trading is not suitable for every investor as there is a substantial risk of loss, and losses in excess of an initial investment may occur. Past performance of an investment is no guarantee for its future performance. Additional information will be made available upon request. Some investments may be subject to sudden and large falls in value and on realization you may receive back less than you invested or may be required to pay more. Changes in foreign exchange rates may have an adverse effect on the price, value or income of an investment. The analyst(s) responsible for the preparation of this report may interact with trading desk personnel, sales personnel and other constituencies for the purpose of gathering, synthesizing and interpreting market information.

Different areas, groups, and personnel within UBS Group may produce and distribute separate research products **independently of each other**. For example, research publications from **CIO** are produced by UBS Global Wealth Management. **UBS Global Research** is produced by UBS Investment Bank. **Research methodologies and rating systems of each separate research organization may differ**, for example, in terms of investment recommendations, investment horizon, model assumptions, and valuation methods. As a consequence, except for certain economic forecasts (for which UBS CIO and UBS Global Research may collaborate), investment recommendations, ratings, price targets, and valuations provided by each of the separate research organizations may be different, or inconsistent. You should refer to each relevant research product for the details as to their methodologies and rating system. Not all clients may have access to all products from every organization. Each research product is subject to the policies and procedures of the organization that produces it.

The compensation of the analyst(s) who prepared this report is determined exclusively by research management and senior management (not including investment banking). Analyst compensation is not based on investment banking, sales and trading or principal trading revenues, however, compensation may relate to the revenues of UBS Group as a whole, of which investment banking, sales and trading and principal trading are a part. Tax treatment depends on the individual circumstances and may be subject to change in the future. UBS does not provide legal or tax advice and makes no representations as to the tax treatment of assets or the investment returns thereon both in general or with reference to specific client's circumstances and needs. We are of necessity unable to take into account the particular investment objectives, financial situation and needs of our individual clients and we would recommend that you take financial and/or tax advice as to the implications (including tax) of investing in any of the products mentioned herein.

This material may not be reproduced or copies circulated without prior authority of UBS. Unless otherwise agreed in writing UBS expressly prohibits the distribution and transfer of this material to third parties for any reason. UBS accepts no liability whatsoever for any claims or lawsuits from any third parties arising from the use or distribution of this material. This report is for distribution only under such circumstances as may be permitted by applicable law. For information on the ways in which CIO manages conflicts and maintains independence of its investment views and publication offering, and research and rating methodologies, please visit <a href="https://www.ubs.com/research-methodology">www.ubs.com/research-methodology</a>. Additional information on the relevant authors of this publication and other CIO publication(s) referenced in this report; and copies of any past reports on this topic; are available upon request from your client advisor.

Important Information About Sustainable Investing Strategies: Sustainable investing strategies aim to consider and incorporate environmental, social and governance (ESG) factors into investment process and portfolio construction. Strategies across geographies approach ESG analysis and incorporate the findings in a variety of ways. Incorporating ESG factors or Sustainable Investing considerations may inhibit UBS's ability to participate in or to advise on certain investment opportunities that otherwise would be consistent with the Client's investment objectives. The returns on a portfolio incorporating ESG factors or Sustainable Investing considerations may be lower or higher than portfolios where ESG factors, exclusions, or other sustainability issues are not considered by UBS, and the investment opportunities available to such portfolios may differ.

External Asset Managers / External Financial Consultants: In case this research or publication is provided to an External Asset Manager or an External Financial Consultant, UBS expressly prohibits that it is redistributed by the External Asset Manager or the External Financial Consultant and is made available to their clients and/or third parties.

USA: This document is not intended for distribution into the US and / or to US persons.

For country information, please visit  $\underline{ubs.com/cio-country-disclaimer-gr} \text{ or ask your client advisor for the full disclaimer.}$ 

Additional Disclaimer relevant to Credit Suisse Wealth Management

You receive this document in your capacity as a client of Credit Suisse Wealth Management. Your personal data will be processed in accordance with the Credit Suisse privacy statement accessible at your domicile through the official Credit Suisse website <a href="https://www.credit-suisse.com">https://www.credit-suisse.com</a>. In order to provide you with marketing materials concerning our products and services, UBS Group AG and its subsidiaries may process your basic personal data (i.e. contact details such as name, e-mail address) until you notify us that you no longer wish to receive them. You can optout from receiving these materials at any time by informing your Relationship Manager.

Except as otherwise specified herein and/or depending on the local Credit Suisse entity from which you are receiving this report, this report is distributed by Credit Suisse AG, authorised and regulated by the Swiss Financial Market Supervisory Authority (FINMA). Credit Suisse AG is a UBS Group company.

Version A/2024. CIO82652744

© UBS 2024.The key symbol and UBS are among the registered and unregistered trademarks of UBS. All rights reserved.